Multiple benefits of DRR investment

Reducing risk and building resilience in Sub-Saharan Africa

United Republic of Tanzania







Funded by the European Union

© United Nations Office for Disaster Risk Reduction 2020. All rights reserved.

Cover photo: Vadim Petrakov / Shutterstock.com

Design and layout: hofergrafik° **Printing:** United Nations Office at Nairobi Publishing Services Section

Disclaimer The designations employed and the presentation of the material in this publication do not imply the expression of any opinion whatsoever on the part of the United Nations Office for Disaster Risk Reduction concerning the legal status of any country or territory or of its authorities or concerning the delimitations of its frontiers or boundaries. The designations of country groups in the text and the tables are intended solely for statistical or analytical convenience and do not necessarily express a judgment about the stage reached by a particular country or area in the development process. Mention of the names of firms and commercial products does not imply the endorsement of the United Nations. This publication may be freely quoted but acknowledgement of the source is requested. Citation: UNDRR (2020), Multiple benefits of DRR investment: Reducing risk and building resilience in Sub-Saharan Africa, Geneva, Switzerland, United Nations Office for Disaster Risk Reduction (UNDRR).

This document is the product of work performed by IIASA researchers. The views expressed in this publication do not necessarily reflect the views of the UNDRR or the EU. The designations employed and the presentation of the material do not imply the expression of any opinion whatsoever on the part of the UNDRR or the EU concerning the legal status of any country, territory, city or area, or of its authorities, or concerning the delineation of its frontiers or boundaries.

Table of Contents

Executive Summary 2
Disclaimer
Rights and Permissions
Acknowledgements
1. Introduction
2. Types of DRR Benefits
3. Direct Benefit Assessment
Illustrative Example 1: Direct Benefit of Multipurpose Dam for Flood Risk Management
Illustrative Example 2: Direct Benefit of Improved Crop Varieties for Drought Risk Management
4. Indirect Benefit Assessment11
Illustrative Example 3: Indirect Benefit of Multipurpose Dam for Flood Risk Management
Illustrative Example 4: Indirect Benefit of Improved Crop Varieties for Drought Risk Management
5. Conclusions - the Case for Investing in Reducing Disaster Risk
References:
Technical Annex
References:

Executive Summary

This study aims at quantifying the multiple benefits of disaster risk reduction (DRR) investments and building a knowledge base for risk-informed decision-making on DRR investment in target countries including Tanzania. The present report describes the methods of direct and indirect benefit assessment and their application to flood and drought risk management and is released as part of the project 'Building Disaster Resilience to Natural Hazards in Sub-Saharan African Regions, Countries and Communities'.

For the direct benefit assessment, a multi-model analysis showed that the existing multi-purpose dams have flood regulating benefits, reducing the annual average losses (AAL) of floods by approximately US\$ 6 million in the country. When combined with the additional benefit of power generation, the indicative benefit cost (BC) ratio was estimated at 1.13 using a discount rate of 7%. Additional direct benefits included drought tolerant and shorter-cycle varieties of Maize, with

the potential of reducing drought AAL from the original level of US\$ 24.7 million to US\$ 2.9 million and US\$ 19.3 million, respectively. When combined with the yield enhancement potential due to the introduction of new seed varieties, the indicative BC ratio for these two DRR investment options are estimated at 2.04 (drought tolerant variety) and 1.90 (shorter-cycle variety), respectively, using a discount rate of 7%. While a detailed project level cost benefit analysis is beyond the current project scope, a direct benefit assessment shows the clear potential for economically efficient DRR investment options depending on the discount rates used in Tanzania.

Within the indirect benefit assessment, DRR investment implied multiple benefits beyond a mere reduction of disaster damage. When compared to the reference scenario, the DRR policy scenario (in which additional multi-purpose dams are constructed) reduced the damage to productive capital while fostering a safer environment that promoted savings and investment, leading to the creation of more productive capital such as buildings and machinery. When taking into account the co-benefits in terms of additional power production and better access to water, DRR investment is estimated to accelerate GDP growth. The Total Growth Effect (TGE) of this DRR investment is estimated at 8.8% of GDP in period 30. Similarly, the indirect benefit assessment of improved crop varieties underscored the potential for DRR investment to foster national economic growth. The TGE of drought risk reduction policy is estimated at 10 % at period 30 for the 40% improved variety scenario and 18 % of GDP for the combined drought and flood policy scenario. The indirect benefit analysis provides substantial evidence that in addition to reducing the immediate impact of disasters (e.g., loss of lives and destruction of capital assets), DRR investment helps cultivate a safer environment where undamaged infrastructure and productive assets enable future earnings and promote further investment.

Disclaimer

The designations employed and the presentation of the material in this publication do not imply the expression of any opinion whatsoever on the part of the Secretariat of the United Nations concerning the legal status of any country or territory or of its authorities or concerning the delimitations of its frontiers or boundaries. The designations of country groups in the text and the tables are intended solely for statistical or analytical convenience and do not necessarily express a judgment about the stage reached by a particular country or area in the development process. Mention of the names of firms and commercial products does not imply the endorsement of the United Nations.

Rights and Permissions

The material in this work is subject to copyright. Because UNDRR and IIASA encourage dissemination of its knowledge, this work may be reproduced, in whole or in part, for non- commercial purposes as long as full attribution to this work is given.

Citation: UNDRR (2020), Multiple benefits of DRR investments - Reducing Risk and Building

Resilience against floods and droughts in Sub-Saharan Africa, United Republic of Tanzania.

Acknowledgements

UNDRR wishes to express profound appreciation for the work provided by IIASA and the support provided by the National Authorities for disaster risk reduction/disaster risk management and by the United Nations Country Teams in the respective countries.

Coordinators: Roberto Schiano Lomoriello (UNDRR), under the overall supervision of the Risk Knowledge Programme Officer and of the Deputy chief of the Regional Office for Africa.

Authors and Analysts: Junko Mochizuki, (IIASA), Research Scholar Muneta Yokomatsu, (IIASA), Guest Research Scholar Elizabeth Tellez-Leon, (IIASA), Research Scholar Peter A. Burek, (IIASA), Research Scholar Mariia Nikotova, (University of Vienna), Graduate Student

Contributors: National consultants (Charles Msangi), and CIMA Research Foundation.

Design and layout: Günther Hofer, hofergrafik e.U. Proofreading: Matthew Cantele

Published in March 2020

1. Introduction

In 2013, the European Union (EU) and the African, Caribbean and Pacific Group of States (ACP) signed an agreement focused, amongst others, on strengthening the ACP Member States' regional integration and inclusion in the global economy. Furthermore, the agreement addressed challenges related to climate change, agriculture and rural development.

Under this agreement, a programme entitled 'Building Disaster Resilience to Natural Hazards in Sub-Saharan African Regions, Countries and Communities' was launched in July 2015. Its aim has been to provide a comprehensive framework for disaster risk reduction (DRR) and disaster risk management (DRM) and its effective implementation across Sub-Saharan Africa.

To support DRR in Sub-Saharan Africa, the EUR 80 million programme covered a period of five years and focused on five key results: strengthening regional DRR monitoring and coordination; enhancing DRR coordination, planning and policy advisory capacities of Regional Economic Communities; improving the capacity of National and Regional Climate Centres for weather and climate services; improving risk knowledge through disaster databases for future risk modelling; and developing disaster risk financing policies, instruments and strategies at the regional, national and local levels.

This study aims at contributing to broader efforts geared at assisting African countries in building capacity in investment planning and supporting initiatives to increase public investment in disaster risk reduction. In line with the Sendai Framework for Disaster Risk Reduction (2015-2030), the program seeks to assist countries in estimating potential disaster impacts, including economic losses. Furthermore, it provides tools for countries to optimize their investment plans in order to address disaster risk and reduce future losses.

The UNDRR supported this study in demonstrating that disaster risk reduction (DRR) investments not only protect productive assets and lives but, if implemented appropriately, also yield a number of additional benefits that can enhance the well-being and resilience of countries such as Tanzania. A plethora of DRR investment options – both structural and non-structural - are available for disaster risk management, necessitating that decision-makers and relevant stakeholders work together to formulate appropriate DRR investment strategies. Quantifying the costs and benefits associated with investment options allows for the transparent evaluation of alternative DRR options.

Globally, economic appraisals of DRR investment options are becoming increasingly commonplace practices. Based on National Progress Reporting under the Hyogo Framework of Action (HFA), the number of countries stating that studies on the economic costs and benefits of DRR were available increased from 23 during the 2009-11 reporting period to 41 in the 2013-2015 reporting period. However, HFA monitoring also revealed that, in many parts of the world, including Tanzania, there is a profound knowledge gap and lack of capacity when it comes to economic cost and benefit studies conducted on a regular basis within the country. In order to close this knowledge gap and to encourage active discussions of future DRR investment in Tanzania, this technical report describes the concepts and methods for conducting an economic appraisal. We evaluate selected examples of flood and drought risk management options, evaluated based on both a direct and indirect (i.e. macroeconomic and co-benefits) cost and benefit analysis

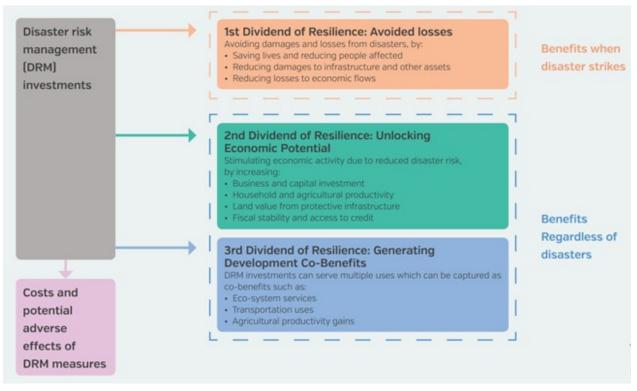
2. Types of DRR Benefits

Disasters are known to affect the economy, society and the environment in a number of ways. In addition to the immediate destruction of assets, lives and livelihoods, disasters have medium and longer-term consequences which include adverse health effects and implications for educational attainment (Noji 2005; Watson et al. 2007; Mochizuki et al. 2014; Salazar et al. 2016; Cadag et al. 2017; Wang et al. 2017; Takasaki 2017), poverty and inequity effects (Karim and Noy 2016; Hallegatte et al. 2017) and negative macroeconomic outcomes (Raddatz 2007; Noy 2009; Cavallo et al. 2013). By investing in DRR, individuals, communities, and countries are able to reap a multitude of benefits by averting these negative consequences and their associated feedbacks. The various types of such DRR benefits may be conceptualized using the concept of 'triple dividends' (Tanner et al. 2015) which include:

- The 1st dividend **avoiding direct impact.** DRR investments whether they are structural (e.g. green and gray infrastructure such as retention areas, dikes and dams) or non-structural measures (e.g. land use planning, early warning and building codes) contribute to reducing immediate impacts of disasters in terms of human and direct economic losses.¹ As less people are affected amd less buildings, crops and other properties are destroyed, the reduction of such direct impacts constitutes the first dividend (i.e. direct benefit) of DRR.
- The 2nd dividend enhancing economic potential. Perception of disaster risks are known to affect people and firms' economic decisions including savings and investment behaviors (Chantarat et al. 2015; Stephane 2016). Lacking appropriate safety nets, for example, low income farmers may be reluctant to adopt higher yielding (yet higher cost) crop varieties. Likewise, firms may be less likely to invest in regions with higher perceived disaster risks, out of fear that their futures earnings may be affected. As communities, regions and countries become safer to invest in, enhanced economic activities constitute the second dividend (i.e. indirect benefit) of DRR.
- The 3rd dividend generating development co-benefits. DRR investments can be designed for multi-purpose uses – such as dams which provide flood mitigation, power generation, and water access benefits or cyclone shelters which can also be used as school and community buildings. As people, communities and countries profit from them, co-benefits constitute the third dividend (i.e. indirect benefit) of DRR.

We outline below the methods for quantifying these multiple benefits.

¹Economic valuation of human lives lost is a still debated topic in the literature and comprehensive discussions of this topic are beyond the scope of the present report.

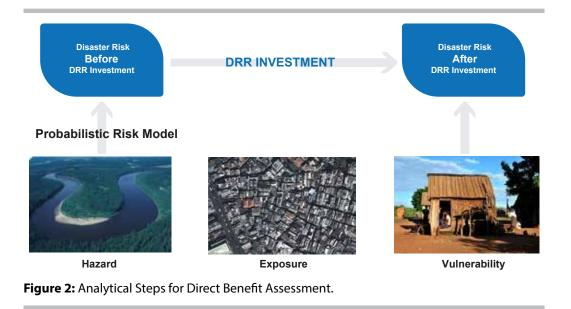


Source: ODI&World Bank (2015). Unlocking the Triple Dividend of DRM. Briefing Note for World Conference on Disaster Risk Reduction.

Figure 1: The tree types of dividends of DRR investments.

3. Direct Benefit Assessment

The direct benefit of DRR will be estimated in terms of a reduction in disaster damage. The quantification of economic values will be based on a standard accounting-based method using the replacement costs of assets as a measure of disaster damage. In case of buildings and infrastructure, the replacement cost is equivalent to the cost necessary to rebuild damaged structures, while damages to agricultural crops, for example, may be valued at the cost necessary to produce the equivalent amounts of crop lost. The extent of disaster damage before and after DRR investment may be estimated with the use of probabilistic disaster risk models that incorporate hazard, exposure and physical vulnerability information.



Different types of DRR investment options have different channels through which they affect hazard, exposure or physical vulnerability, thereby reducing disaster risk. For example, constructing dikes and dams may directly alter the flow of water thereby affecting the extent and frequency of flood hazards in certain geographic areas. Likewise, the introduction of land use zoning will alter the spatial pattern of settlements, thereby reducing exposure to hazards in various locations as well as prompting the retrofitting of buildings and subsequent reduction of structural physical vulnerability. Depending on the DRR investment options of interest, one evaluates probabilistic risk using models based on alternative assumptions of hazard, exposure and vulnerability. As will be shown below, to estimate the case of DRR effectiveness pertaining to multi-purpose dams, alternative runs of hydrological models are compared to estimate how water discharge levels change with and without dams. Similarly, in the case of improved crop varieties, alternative runs of a crop model are compared to how yields change with and without improved seeds. Physical damage (such as the number of buildings destroyed or tons of crops damaged) is multiplied by the amount of physical damage per unit cost (such as the construction cost of buildings and production cost of crops), yielding the economic value of damage.

The difference in economic values of damage before and after DRR investment – typically evaluated using the differences in Annual Average Losses (AAL) – can then be considered as the direct benefit of DRR investment. Once estimated, the direct benefit of DRR can be compared to the cost of DRR investment to determine whether DRR investment is economically efficient (i.e., a country can gain more from investing in DRR than not investing). Here we apply this methodology on two DRR investment options in Tanzania.

Illustrative Example 1: Direct Benefit of Multipurpose Dam for Flood Risk Management

Flood is a recurrent hazard in the UR of Tanzania estimated to affect on average 45,000 people (approximately 0.08% of the total population) annually, causing direct economic losses of about US\$ 27.7 million (equivalent to 0.06 % of the country's total capital stock value) (CIMA, UNDRR 2019). Flood risk hotspots are concentrated in the eastern part of the country. Multi-purpose dams are typically used for hydropower generation and water storage but, when managed properly, they have the additional

benefit of improved flood regulation downstream. By increasing the water storage capacity, multipurpose dams mitigate flood hazard either by reducing the peak discharge or flood volume or by delaying peak time.

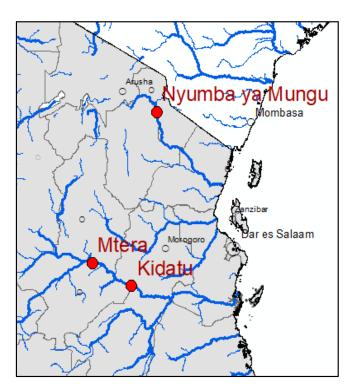


Figure 3: Existing Multi-Purpose Dams analyzed in the U.R. Tanzania.

A multi-model analysis of water discharges with and without dams² was used to estimate how flood risk can be mitigated. Figure 3 shows the locations of dams currently in operation in the eastern part of Tanzania analyzed in this report: Nyumba ya Mungu on the Pangani river constructed in 1966, Mtera on Great Ruaha constructed in 1980, and Kidatu on the Great Ruaha constructed in 1975.

Based on CIMA/UNDRR (2019), the AAL due to floods is estimated at US\$ 27.7 million in the U.R. Tanzania with the larger share of losses accounted for in the services (commercial) and agricultural sectors. If we were to assume that the above three dams did not exist (i.e. no human intervention), the hydrological model analysis shows that the AAL would have been higher with an additional US\$ 2 million, US\$ 1 million and US\$ 2 million in costs estimated for the downstream areas of Morogoro, Pwani, Manyaraand and Tanga, respectively.

²The study uses the framework of ISI-MIP 2a (Inter-Sectoral Impact Model Intercomparison Project – Historical validation for impact analysis) – https://www.isimip.org (Warszawski et al., 2014), comparing hydrological simulation without human intervention (Nosoc) and with human interventions including dams (Varsoc). The ensemble averages of the following four models are used: H08 (Hanasaki et al., 2008, 2018); Matsiro (Pokhrel et al., 2012); DBH (Tang et al., 2007); LPJmL (Bondeau et al., 2007; Rost et al., 2008).

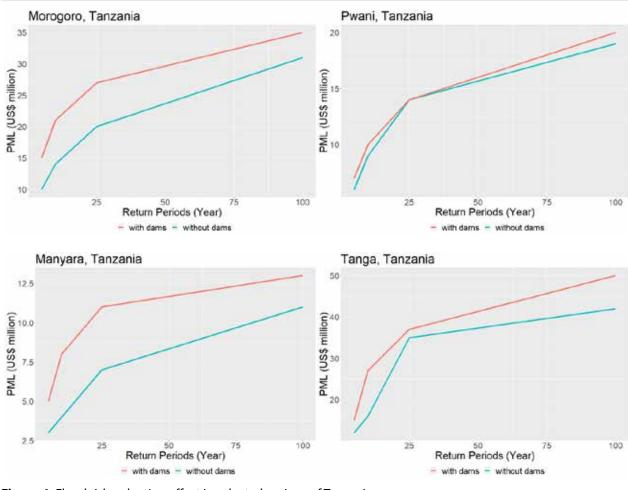


Figure 4: Flood risk reduction effect in selected regions of Tanzania

While a detailed project-level analysis of costs and benefits are beyond the scope of this study, the direct benefits in terms of a reduction in AALs and co-benefits of power generation can be compared to the construction and maintenance costs in order to broadly understand the economic efficiency of such investment. Assuming that other negative and positive externalities (such as environmental impacts) do not exist, the BC ratio of multi-purpose dam investments are estimated to be approximately 1.44, under the discount rate of 5%, for a policy scenario under which dams with similar DRR effectiveness are expanded across Tanzania (Table 1).

Table 1: Indicative Costs and Benefits of Multiple Purpose Dams.

	5% discount rate	7% discount rate	10 % discount rate
Total Discounted Benefit (of which flood reduction)	US\$ 3,885 million (US\$ 218 million)	US\$ 3,028 million (US\$ 170 million)	US\$ 2,227 million (US\$ 125 million)
Total Discounted Cost	US\$ 2,705 million	US\$ 2,672 million	US\$ 2,640 million
BC Ratio	1.44	1.13	0.84
Net Present Value	US\$ 1, 180 million	US\$ 357 million	US\$ -413 million

Note: Authors' calculation based on a policy scenario in which 5 additional dams of 205 MW generation capacity will be constructed over the project lifespan of 40 years.

Illustrative Example 2: Direct Benefit of Improved Crop Varieties for Drought Risk Management

Droughts frequently occur in the UR of Tanzania routinely exposing households to food security risk. On average, droughts affect 11.8 million people (or approximately 22% of the total population) with an estimated average annual loss (AAL) from 140 million USD per year (CIMA, UNDRR 2019).

The analysis of drought tolerant and shorter-cycle varieties shows that the AAL of drought for Maize can be reduced from the current level of US\$ 24.7 million to US\$ 2.9 million when adopting drought tolerant varieties, and US\$ 19.3 million when using shorter-cycle varieties. Assuming that an introduction of improved crop varieties also enhances yield in non-drought years, these benefits combined compared to the increased cost of production yields a BC ratio of approximately 2.04 in the case of the drought tolerant variety and 1.9 with shorter-cycle varieties with a discount rate of 5% (Table 2).

	5		
	5% discount rate	7% discount rate	10 % discount rate
Drought tolerant varieties			
Total Discounted Benefit (of which drought risk reduction)	US\$ 3,175 million (US\$ 286 million)	US\$ 2,750 million (US\$ 248 million)	US\$ 2,475 million (US\$ 205 million)
Total Discounted Cost	US\$ 1,556 million	US\$ 1,348 million	US\$ 1,113 million
BC Ratio	2.04	2.04	2.04
Net Present Value	US\$ 1,619 million	US\$ 1,403 million	US\$ 1,159 million
Shorter cycle varieties			
Total Discounted Benefit (of which drought risk reduction)	US\$ 2,960 million (US\$ 71 million)	US\$ 2,564 \$million (US\$ 61 million)	US\$ 2,118million (US\$ 51 million)
Total Discounted Cost	US\$ 1,556 million	US\$ 1,348 million	US\$ 1,113 million
BC Ratio	1.90	1.90	1.90
Net Present Value	US\$ 1,404 million	US\$ 1,216 million	US\$ 1,005 million

Table 2: Indicative Costs and Benefits of Drought Tolerant Varieties

Note: Authors' calculation based on a policy scenario in which improved varieties of maize was introduced over 20 years.

4. Indirect Benefit Assessment

In addition to quantifying the reduction in disaster damage using a simple accounting method of the replacement cost of capital, the indirect benefit of DRR also includes a quantification of the value of future earnings, which includes the economic value that safeguarded productive capital - such as buildings and machinery - is expected to yield. In addition to quantifying the monetary value of disaster damage, a dynamic macroeconomic model can estimate the additional benefits that would be expected from changes in the saving and investment behaviors of firms and individuals over time, along with other "co-benefits" of DRR investments, such as better access to services like water, electricity, and enhanced environmental protections. Dynamic macroeconomic modeling allows one to evaluate the degree of economic benefits a country would be expected to gain in the future if houses, productive assets, and public infrastructure were safeguarded.

Figure 4 shows analytical steps involved in the indirect benefit assessment. Instead of comparing disaster risk before and after DRR investment, an indirect assessment compares a set of macroeconomic variables before and after DRR investment. Within an indirect benefit assessment, the dynamic macroeconomic model captures a forward-looking rational expectation of a representative household and firm³, whose perception of future earnings and losses will be affected by the prevailing levels of disaster risk and DRR investment. The changes in expected utility of households and expected profit of production sectors will then affect other aspects of economic activities such as the optimal levels of savings and investment, demands for labor and capital, shares of import/export and ultimately the GDP growth trajectory.

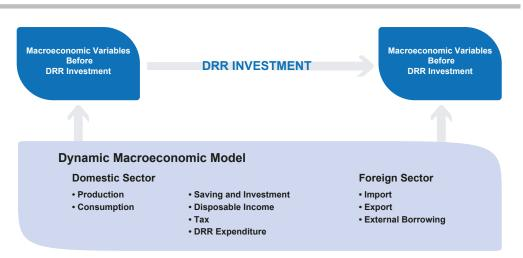


Figure 5: Analytical Steps for Indirect Benefit Assessment

³This generally means that a household considers the prospects of future income and risk when making a current decision.

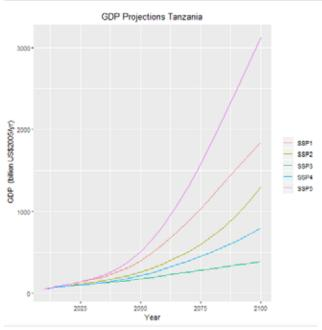


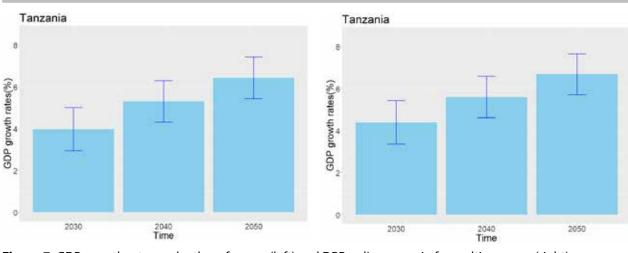
Figure 6: Existing Multi-Purpose Dams analyzed in Angola.

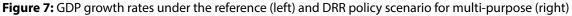
Shared Socioeconomic Pathways (SSPs) are projections that show possible socioeconomic global trends over the course of the 21st century (O'Neill et al., 2014). SSPs do not take into account new climate policies so as to allow for standardized assessments of the effectiveness of current policies under various socioeconomic conditions. So far, the following five different pathways have been put forward: SSP1–sustainable pathway, SSP2–moderate pathway, SSP3–rocky road, SSP4– regional pathways and SSP5–taking the fast road (Moss et al., 2008).

Figure 6 shows the projection of economic growth in billion US dollars (base year 2005) on a purchasing power parity (PPP) basis for Tanzania for the five SSP storylines.

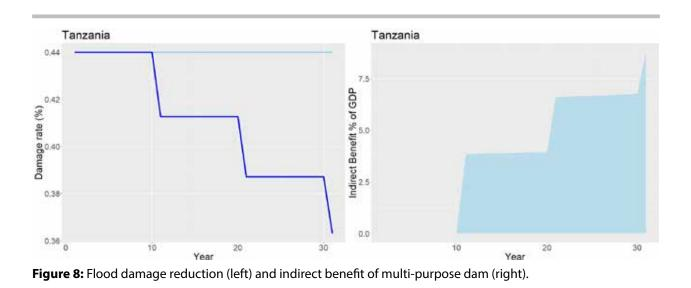
Illustrative Example 3: Indirect Benefit of Multipurpose Dam for Flood Risk Management

The indirect benefit of additional multi-purpose dam constructions was evaluated using the Dynamic Model of Multi-hazard Mitigation CoBenefits (DYNAMMICs) model. Compared to the reference scenario, the DRR policy scenario (in which an additional 3 multi-purpose dams with a power generation capacity of 205 MW each are constructed over the next three decades) reduces the damage rate of productive capital while fostering a safer environment conducive to greater savings and investment as well as the promotion of productive capital.





Such an investment is also expected to bring co-benefits in the form of additional power production and better access to water. As figure 7 shows, all of these benefits combined are projected to result in a GDP growth from 4.3% (reference policy) to 4.97% (DRR policy). The Total Growth Effect (TGE) of DRR investment is estimated as 8.8% of GDP in the period 30, as illustrated in figure 8 (right).



Illustrative Example 4: Indirect Benefit of Improved Crop Varieties for Drought Risk Management

The indirect benefit assessment of improved crop varieties also shows that DRR investment enhances national economic growth potential. Compared to the business as usual of no DRR policy scenario, the introduction of improved crop varieties throughout the agricultural sector is expected to reduce the damage rate of agricultural production while a safer environment promotes savings and investment. All combined, the TGE of DRR investment is estimated as 10 % at period 30 for the 40% introduction scenario and 18 % of GDP when improved crop variety scenario is combined with flood risk reduction investment with the use of multi-purpose dam⁴.

⁴The 40% introduction scenario assumes that the drought damage will be reduced at a rate equivalent to the effectiveness of shorter cycle variety Maize for the 40% of agricultural sector production.

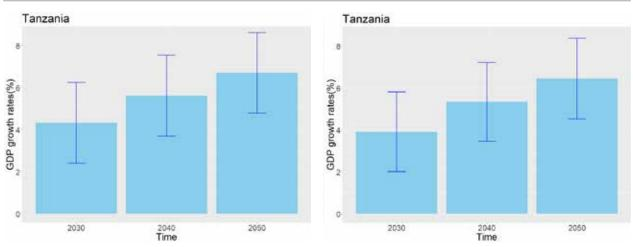


Figure 9: GDP growth rates under DRR policy for improved crop variety showing 40% (left) and combined DRR policy scenario for improved crop variety and dam (right)

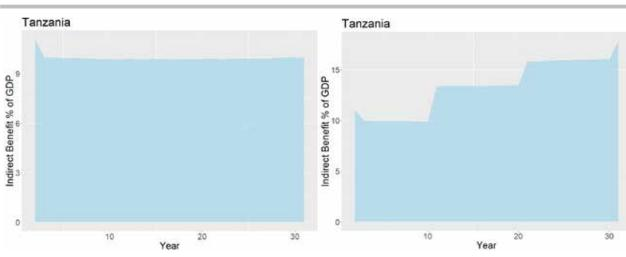


Figure 10: Indirect benefit of improved crop variety under the 40% (left) and 60% (right) introduction scenarios.

5. Conclusions - the Case for Investing in Reducing Disaster Risk

As is evident in this analysis, DRR investment not only reduces the immediate impact of disasters such as the loss of lives and destruction of capital assets, but also increases future earnings and promotes further investment due to the presence of undamaged infrastructure and productive assets. Countries can thus benefit from disaster risk reduction investments, regardless of whether a disaster occurs or not. Multi-purpose dams typically used for hydropower generation and water storage, for example, can provide the added benefit of improved flood regulation downstream when managed properly. An evaluation of drought tolerant and shorter-cycle varieties of maize also indicates that the annual average losses for maize due to drought could be reduced significantly, while investment in disaster risk reduction measures over the next three decades will notably enhance agricultural production. Until now, DRR investment has often been perceived as a mere cost to the government, and when disasters do not occur, such investments go wasted. As has been demonstrated in the case of Tanzania, however, multi-purpose DRR investment options such as hydroelectric dams offer benefits regardless of whether disaster events hit or not. These benefits include, but are not limited to: flood regulating benefits, expanded supply of electricity and more stable water availability during dry seasons. In the future, these functions will become increasingly important as the country faces unpredictable patterns of rainfalls due to climate change. The combined benefit of flood risk reduction, power generation and increased water availability combined could facilitate the country's growth. Additionally, these second and third dividends are substantial to the first benefit of direct risk reduction.

In combination with the grey infrastructure option investigated, a number of additional measures could reduce Tanzania's flood risk including green infrastructure options (World Wildlife Fund 2016) and other soft measures such as more detailed identification of flood hotspots (Worldbank 2018) accompanied by proper land-use management and the strengthening of early-warning systems (Wabanhu 2017). Tanzania has already engaged in a number of these activities, and investment should continue as it foresees significant economic development, population growth, urbanization and climate change in the coming decades.

Africa's progress towards sustainable development requires that governments, development partners, private sectors and communities recognize the importance of investing in DRR. The methods described and demonstrated in this report can be applied to evaluate a wide range of additional DRR policy options and such analyses will help decision makers and relevant stakeholders to evaluate the degree of economic benefits a country would be expected to gain if they were to invest in the safeguarding houses, productive assets and public infrastructure.

Reference

Cadag, J.; Petal, M.; Luna, E.; Gaillard, J.; Pambid, L.; Santos, G. (2017). Hidden Disasters: Recurrent Flooding Impacts On Educational Continuity In The Philippines. Int. J. Disaster Risk Reduct., 25, 72–81.

Cavallo E, Galiani S, Noy I, Pantano J. (2013). Catastrophic natural disasters and economic growth. Rev Econ Stat 95(5):1549–1561.

CIMA, UNDRR (2019): UR Tanzania Disaster Risk Profile

Chantarat, S., Chheng, K., Minea, K., Oum, S., Samphantharak, K., & Sann, V. (2015). The effects of natural disasters on households' preferences and behaviours: Evidence from Cambodian rice farmers after the 2011 mega flood. Disaster Risks, Soc Prefer Policy Eff F Exp Sel ASEAN East Asian Coutries, 85-130.

Hallegatte, S.; Vogt-Schilb, A.; Bangalore, M.; Rozenberg, J. (2017). Unbreakable: Building the Resilience of the Poor in the Face of Natural Disasters. Climate Change and Development; World Bank: Washington, DC, USA,.

IIASA. (2019). Dynamic Model of Multi-hazard Mitigation CoBenefits. Accessed at: https://iiasa.ac.at/web/home/research/researchPrograms/RISK/DYNAMMICS.html

Karim, A.; Noy, I. (2016). Poverty and Natural Disasters—A Qualitative Survey of the Empirical Literature. Singap. Econ. Rev., 61, 1640001.

Mochizuki, J.; Mechler, R.; Hochrainer-Stigler, S.; Keating, A.; Williges, K. (2014). Revisiting The 'Disaster and Development' Debate—Toward A Broader Understanding of Macroeconomic Risk And Resilience. Clim. Risk Manag.

Moss R, Babiker M, Brinkman S, Calvo E, Carter T, Edmonds J, ..., Zurek M (2008) Towards new scenarios for analysis of emissions, climate change, impacts, and response strategies. Technical Summary. Intergovernmental Panel on Climate Change, Geneva, ISBN: 978-92-9169-124-1 25 pp

Noji, E. (2005). Public Health Issues in Disasters. Crit. Care Med., 33, S29–S33.

Noy, I. (2009). The macroeconomic consequences of disasters. Journal of Development economics, 88(2), 221-231.

O'Neill BC, Kriegler E, Riahi K, Ebi KL, Hallegatte S, Carter TR et al (2014) A new scenario framework for climate change research: the concept of shared socioeconomic pathways. Climatic Change 122(3):387–400. https://doi.org/10.1007/s10584-013-0905-2

Raddatz C (2007) Are external shocks responsible for the instability of output in low-income countries? J Dev Econ 84:155–187.

Stephane, V. (2016). How Do Natural Disasters Affect Saving Behavior? (No. 201621). CERDI Working papers No 201621.

Takasaki, Y. (2017). Do Natural Disasters Decrease The Gender Gap In Schooling? World Dev., 94, 75–89.

Tanner, T., Surminski, S., Wilkinson, E., Reid, R., Rentschler, J., & Rajput, S. (2015). The triple dividend of resilience: realising development goals through the multiple benefits of disaster risk management.

Wabanhu, Galila Ramadhani. (2017). Examining the Effectiveness of Early Warning System for Disaster Management in Tanzania: A Case Study of Management of Floods in Kinondoni Municipality. Masters thesis, The Open University of Tanzania.

Wang, J.; Yang, J.; Li, B. (2017). Pain of Disasters: The Educational Cost of Exogenous Shocks Evidence from Tangshan Earthquake In 1976. China Econ. Rev., 46, 27–49.

Warszawski, L., Frieler, K., Huber, V., Piontek, F., Serdeczny, O., and Schewe, J. (2014). The inter-sectoral impact model intercomparison project (ISI–MIP): project framework, Proceedings of the National Academy of Sciences, 111, 3228-3232.

Watson, J.; Gayer, M.; Connolly, M. (2007). Epidemics after Natural Disasters. Emerg. Infect. Dis., 13, 1–5.

World Wildlife Fund. (2016). Natural and Nature-Based Flood Management: A Green Guide. Washington, DC: World Wildlife Fund.

Worldbank. (2018). Mapping Flood Risk in Tanzania. Retrieved from URL: https://www.worldbank.org/ en/news/video/2018/02/22/mapping-flood-risk-in-tanzania

Technical Annex

This annex presents major assumptions used in direct and indirect benefit assessments. For each assessment, flood and drought risk information was taken from each country's latest risk profile (CIMA/ UNDRR 2019).

- Multipurpose Dam: The indicative CBA was based on the capacity and investment costs of a reference dam (i.e. the Kidatu dam) available from Payet-Burin et al. (2019), IRENA (2013), and Parker (2010). For cost estimation, we assume a dam's lifetime to be 40 years, and operation and maintenance costs equal 5% of the capital cost. Unless otherwise noted, for benefit estimation we assume that a unit of hydropower has a generation capacity of 205 MW, assumed to operate 8,760 hours (i.e. 24 hours times 365 days) per year at 40% efficiency. The price of power is based on the regional average taken from an industry database.
- Improved Crop Varieties: The indicative CBA was based on yield and cost information available from literature. For production costs, this study first refers to maize production costs available from the USDA (2019). This international reference cost was scaled to the region using each country's GDP. The production cost difference (i.e. a ratio) between conventional and improved seeds of 1.22 was taken from Shongwe et. al (2014). The yield improvement potential of 24% was taken from Kutka, F. (2011).
- Macroeconomic variables: For the indirect benefit assessment, a real business cycle model, incorporating the hazards and sectors of interest, has been developed. A locally hired technical consultant also communicated with relevant ministries to obtain necessary data including but not limited to: the Tanzania Input Output Data, Net Investment Position Data and Investment Costs of Multi-purpose dams. The basic set-up of the model is shown below:

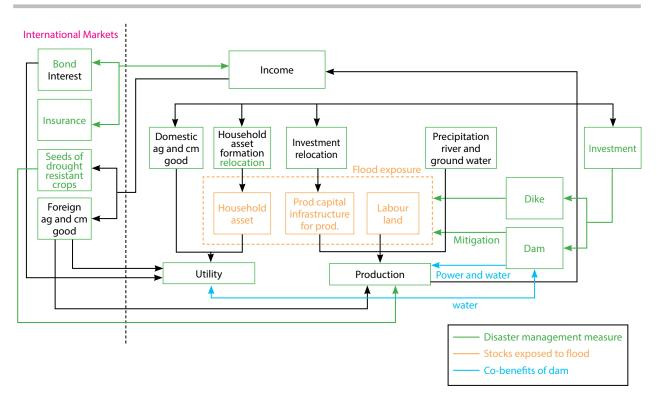


Figure 1: Schematic flow of macroeconomic growth model DYNAMMICs (Dynamic Model of Multi-hazard Mitigation CoBenefits)

Table A1: A list of major parameters used in the indirect assessment.

	Values and functional forms used	References
Disaster Damage functions		
Flood damage	% of damage per damage categories and disaster levels	Calibrated based on CIMA/UNDRR (2019)
Drought damage	% of reduction in agricultural production per disaster levels	Calibrated based on CIMA/UNDRR (2019)
Flood risk reduction policy options		
Initial number of multi- purpose dams	2*	Lehner et al. (2011)
The number of newly dams to be built over time horizon	5	By assumption (policy parameter)
Flood risk reduction effectiveness of dams	Exponential functions per damage categories	Calibrated based on CIMA/UNDRR (2019)
Power generation co- benefit	205MW (operation of 365days x 24 hrs @ 40% efficiency)	By assumption, based or expert input
Water access co-benefit	Power function per consumption categories	Calibrated based Lehner et al. (2011)
Drought risk reduction policy options		
Drought risk reduction benefit	Differences in the % of reduction in agricultural production in drought years between conventional and improved variety	Calibrated based on CIMA/UNDRR (2019)
Percentage of improved varieties adopted	0.4 and 0.6	By assumption (policy parameter)

Note: The original dataset includes 2 large scale and 1 small scale dams, equivalent of approximately 2 reference dams.

References:

CIMA, UNDRR (2019): United Republic of Tanzania Disaster Risk Profile

IRENA (2013). Southern African Power Pool: Planning and Prospects for Renewable Energy, 1–91. Available from: http://www.irena.org/documentdownloads/publications/sapp.pdforg. Kutka, F. (2011). Open-pollinated vs. hybrid maize cultivars. Sustainability, 3(9), 1531-1554.

Lehner, B., Liermann, C. R., Revenga, C., Vörösmarty, C., Fekete, B., Crouzet, P., Döll, P., Endejan, M., Frenken, K., Magome, J., Nilsson, C., Robertson, J. C., Rödel, R., Sindorf, N., and Wisser, D (2011). High-resolution mapping of the world's reservoirs and dams for sustainable river-flow management, Frontiers in Ecology and the Environment, 9, 494-502.

Parker, Ronald S.. (2010). Water and development: An evaluation of World Bank support, 1997-

2007 (English). IEG study series; no. 1. Washington, DC: World Bank. Available from:http://documents. worldbank.org/curated/en/359131468338472634/Water-and- development-An-evaluation-of-World-Bank-support-1997-2007.

Payet-Burin, R., Kromann, M., Pereira-Cardenal, S., Strzepek, K. M., & Bauer-Gottwein, P. (2019). WHAT-IF: An open-source decision support tool for water infrastructure investment planning within the waterenergy-food-climate nexus. Hydrology and Earth System Sciences, 23(10), 4129-4152.

Shongwe, P., Masuku, M. B., & Manyatsi, A. M. (2014). Cost Benefit Analysis of Climate Change Adaptation Strategies on Crop Production Systems: A Case of Mpolonjeni Area Development Programme (ADP) in Swaziland. Sustainable Agriculture Research, 3(526-2016-37784).

USDA (2019). Commodity Costs and Returns. Available at https://www.ers.usda.gov/data- products/ commodity-costs-and-returns.aspx

UNITED REPUBLIC OF TANZANIA

Multiple benefits of DRR investment

Reducing risk and building resilience in Sub-Saharan Africa

UNDRR Africa

United Nations Complex Block N Level 2 Gigiri PO Box 47074 00100 Nairobi, Kenya

Phone: +254 207626719 UNISDR-Africa@un.org

www.undrr.org

